PERFORMANCE AT A GLANCE

INDIVIDUAL	Future Secure			Future Income			Future Balance			Future Maximise		
	Absolute Return	Simple Annual Return	CAGR									
Since Inception	120.41%	12.95%	8.81%	142.75%	15.35%	9.86%	107.94%	11.60%	8.28%	135.22%	14.54%	9.82%

ı		Future Pension Secure			Future Pension Balance			Future Pension Growth			Future Pension Active		
	INDIVIDUAL	Absolute Return	Simple Annual Return	CAGR	Absolute Return	Simple Annual Return	CAGR	Absolute Return	Simple Annual Return	CAGR	Absolute Return	Simple Annual Return	CAGR
	Since Inception	144.03%	15.88%	10.18%	150.81%	16.63%	10.57%	192.45%	21.22%	12.66%	234.83%	25.90%	14.48%


	Future Dynamic Gro	vth
INDIVIDUAL	e Simple Annu Return	CAGR
ince Inception	11.63%	8.85%

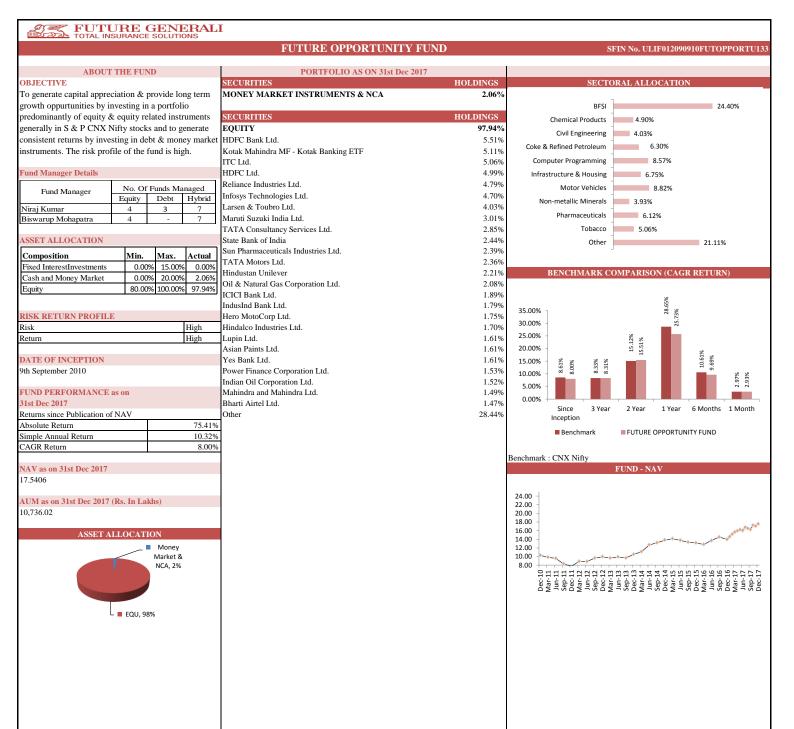
	Future NAV Guarantee Fund					
INDIVIDUAL	Absolute	Simple Annual	CAGR			
	Return	Return	CAGR			
Absolute Return	53.51%	7.13%	5.88%			

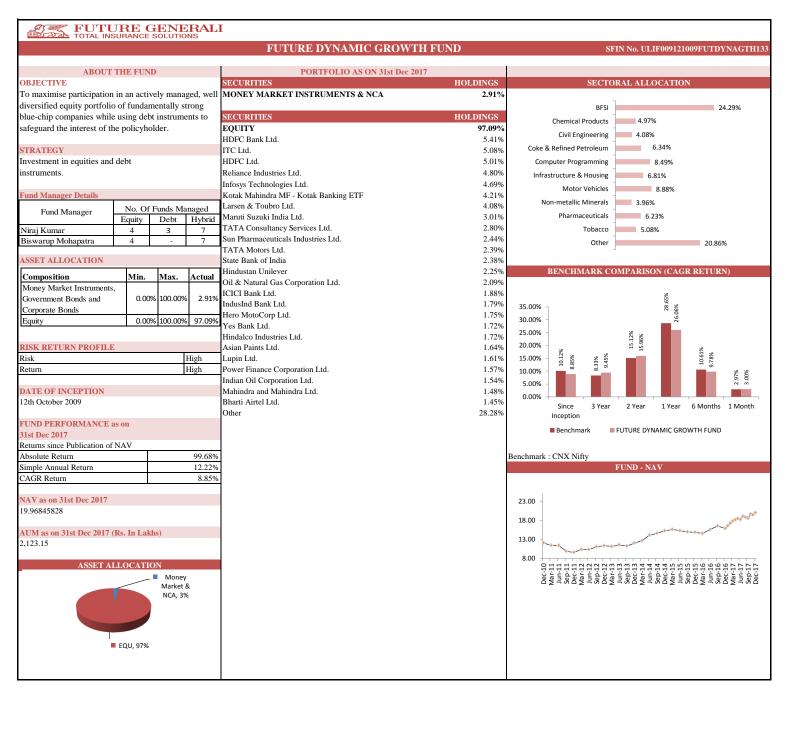
HighestNAVGuaranteed 15.5045

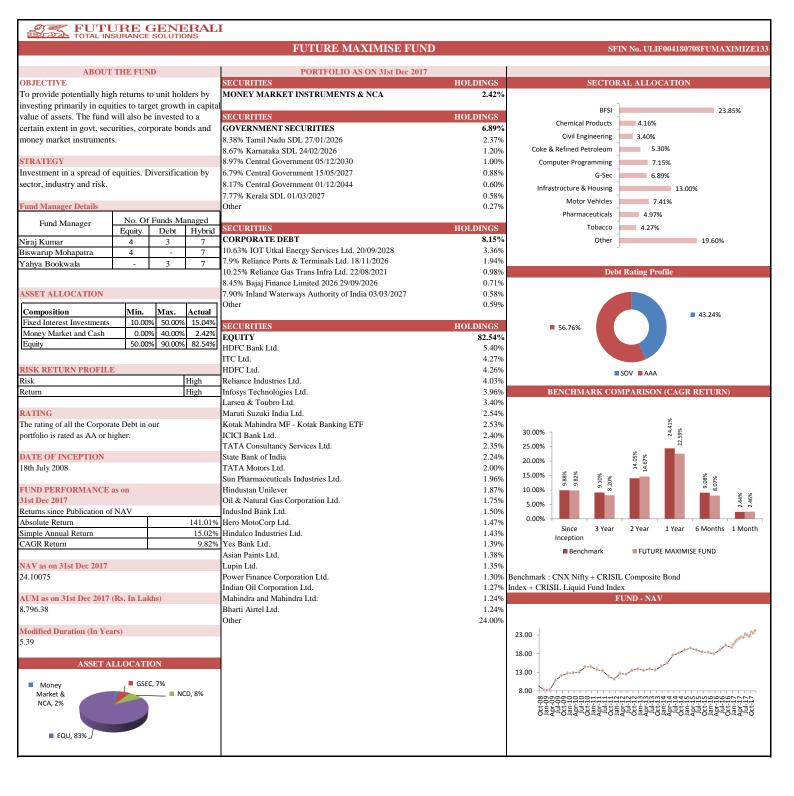
I		Future Apex				Futui	Future Opportunity Fund		
	INDIVIDUAL	Absolute Return	Simple Annual Return	CAGR	INDIVIDUAL	Absolute Return	Simple Annual Return	CAGR	
ĺ	Since Inception	105.28%	13.25%	9.76%	Since Inception	n 70.42%	9.75%	8.00%	

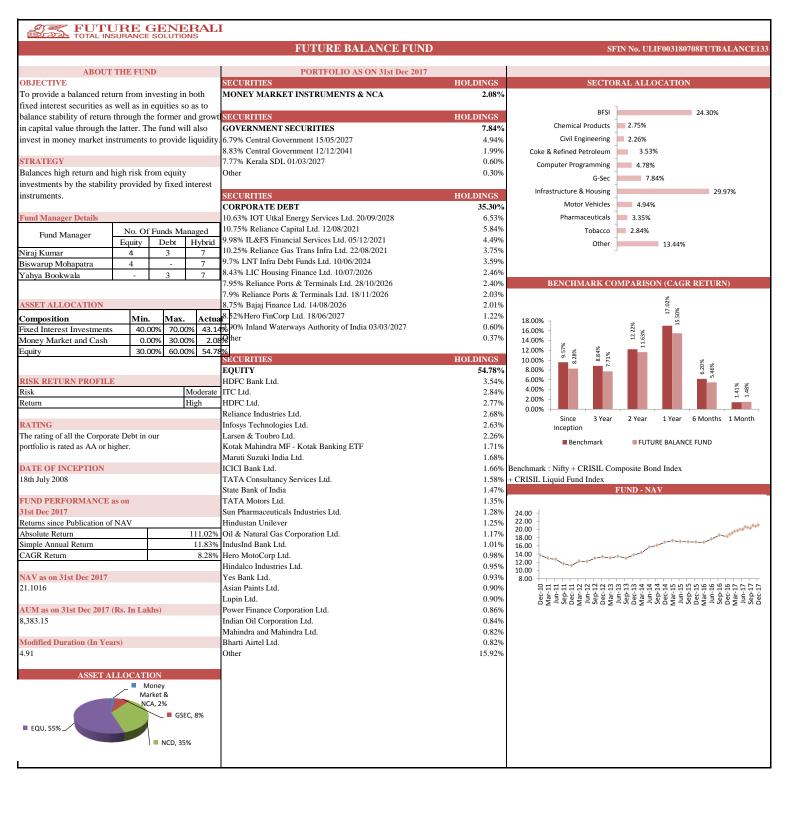
		Future Group Ba	alance	Future Group Maximise			
Group	Absolute Simple Annual Return		CAGR	Absolute Return	Simple Annual Return	CAGR	
Since Inception	96.48%	12.36%	9.05%	108.88%	12.84%	9.20%	

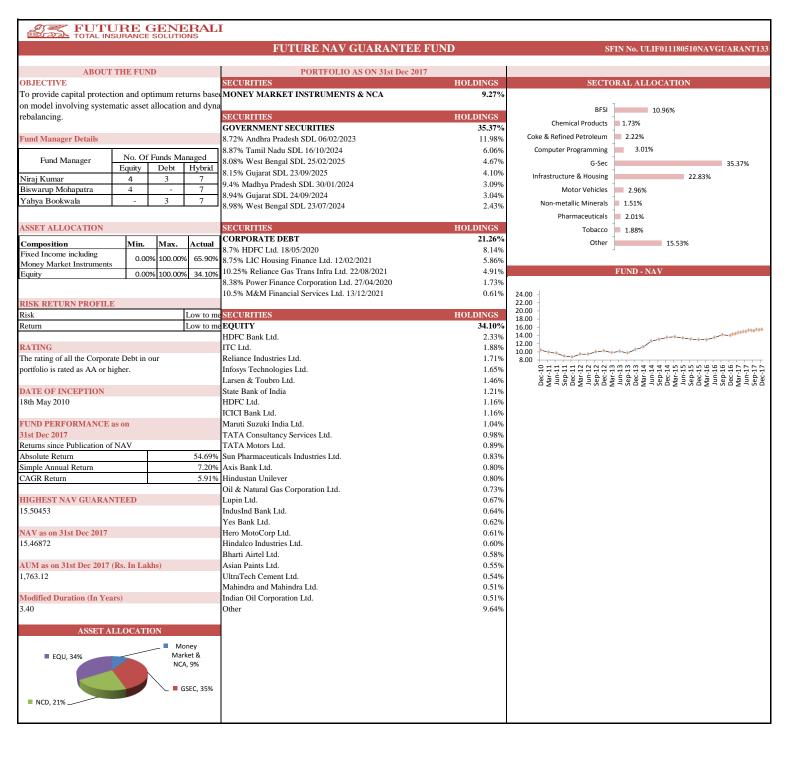












To provide stable returns by investing in assets of relatively low to moderate level of risk. The interest credited will be a major component of the fund's return. The fund will invest primarily in fixed interest securities such as Govt. securities of medium to long duration and Corporate Bonds and money market instruments for liquidity.

ABOUT THE FUND

Investments in assets of low or moderate risk.

Fund Manager Details

Fund Manager	No. Of Funds Managed					
I and manager	Equity	Debt	Hybrid			
Niraj Kumar	4	3	7			
Yahya Bookwala	-	3	7			

ASSET ALLOCATION

Composition	Min.	Max.	Actual
Fixed Interest Investments	50.00%	100.00%	91.82%
Money Market and Cash	0.00%	50.00%	8.18%
Equity	0.00%	0.00%	0.00%

RISK RETURN PROFILE

Risk Low	Low
Return Low	Low

RATING

The rating of all the Corporate Debt in our portfolio is rated as AA or higher

DATE OF INCEPTION

18th July 2008

FUND PERFORMANCE as on 31st Dec 2017

Returns since Publication of NAV Absolute Return 141.67% Simple Annual Return 15.09% CAGR Return

NAV as on 31st Dec 2017

24.16673

AUM as on 31st Dec 2017 (Rs. In Lakhs)

Modified Duration (In Years)

5.48



PORTFOLIO AS ON 31st Dec 2017

MONEY MARKET INSTRUMENTS & NCA 8.18%

١.	SECURITIES	HOLDINGS
S	GOVERNMENT SECURITIES	36.63%
	7.92% West Bengal SDL 15/03/2027	3.44%
	9.23% Central Government 23/12/2043	3.06%
	8.67% Maharashtra SDL 24/02/2026	2.79%
	7.73% WESTBENGAL SDL 2032 ULIP 08/11/2032	2.61%
	7.47% Chhattisgarh SDL 27/09/2027	2.59%
	9.71% Haryana SDL 12/03/2024	2.21%
	7.77% Kerala SDL 01/03/2027	2.09%
	8.67% Karnataka SDL 24/02/2026	2.05%
	9.39% Karnataka SDL 23/10/2023	1.91%
	9.55% Andhra Pradesh SDL 11/09/2023	1.73%
	6.79% Central Government 15/05/2027	1.72%
	8.08% West Bengal SDL 25/02/2025	1.62%
	9.71% Andhra Pradesh SDL 12/03/2024	1.49%
	8.06% Tamil Nadu SDL 15/04/2025	1.31%
١	8.17% Central Government 01/12/2044	1.15%
	9.18% Andhra Pradesh SDL 28/05/2024	1.08%
	9.72% Haryana SDL 2023 28/08/2023	0.75%
	8.28% Maharashtra SDL 29/07/2025	0.61%
l	9.48% West Bengal SDL 17/07/2023	0.57%
	9.4% Madhya Pradesh SDL 30/01/2024	0.52%
	Other	1.33%

CORPORATE DEBT 55.19% 8.75% Bajaj Finance Ltd. 14/08/2026 4.48%

7.95% Reliance Ports & Terminals Ltd. 28/10/2026 4 22% 9.8% LNT Finance Ltd. 21/12/2022 4 11% 7.9% Reliance Ports & Terminals Ltd. 18/11/2026 3 47% 10.63% IOT Utkal Energy Services Ltd. 20/07/2028 3.33% 8.85% Indiabulls Housing Finance Ltd. 25/09/2026 10.25% Reliance Gas Trans Infra Ltd. 22/08/2021 3.07% 8.52%Hero FinCorp Ltd. 18/06/2027 3.05% 9% Indiabulls Housing Finance Ltd. 30/06/2026 2.80% 8.45% Sundaram Finance Ltd. 07/06/2027 2.72% 9.37% TATA Capital Financial Services Ltd. 31/03/2025 2.69% 8.32% Tata Sons Ltd. 21/05/2023 2.69% 10.63% IOT Utkal Energy Services Ltd. 20/09/2028 2.65% 7.85% LIC Housing Finance Ltd 2022 2.64% 8.45% Bajaj Finance Limited 2026 29/09/2026 2.39% 7.90% Inland Waterways Authority of India 03/03/2027 2.13% 8.43% LIC Housing Finance Ltd. 10/07/2026 1.57%

9.7% LNT Infra Debt Funds Ltd. 10/06/2024

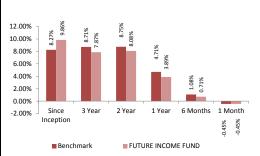
Other

10.5% M&M Financial Services Ltd. 13/12/2021

9.98% IL&FS Financial Services Ltd. 05/12/2021

23.80% BFSI 36.63% Infrastructure & Housing 31.39% Other 8.18%

BENCHMARK COMPARISON (CAGR RETURN



3.30% Benchmark: CRISIL Composite Bond Index

0.58%

