

# PERFORMANCE AT A GLANCE

	Future Secure			Future Income			Future Balance			Future Maximise		
INDIVIDUAL	Absolute Return	Simple Annual Return	CAGR									
Since Inception	134.04%	13.01%	8.60%	148.72%	14.44%	9.25%	111.66%	10.84%	7.55%	136.06%	13.21%	8.70%

	Future Pension Secure			Future Pension Balance			Future Pension Growth			Future Pension Active		
INDIVIDUAL	Absolute Return	Simple Annual Return	CAGR	Absolute Return	Simple Annual Return	CAGR	Absolute Return	Simple Annual Return	CAGR	Absolute Return	Simple Annual Return	CAGR
Since Inception	151.67%	15.06%	9.60%	158.47%	15.74%	9.89%	195.64%	19.43%	11.37%	238.66%	23.70%	12.88%

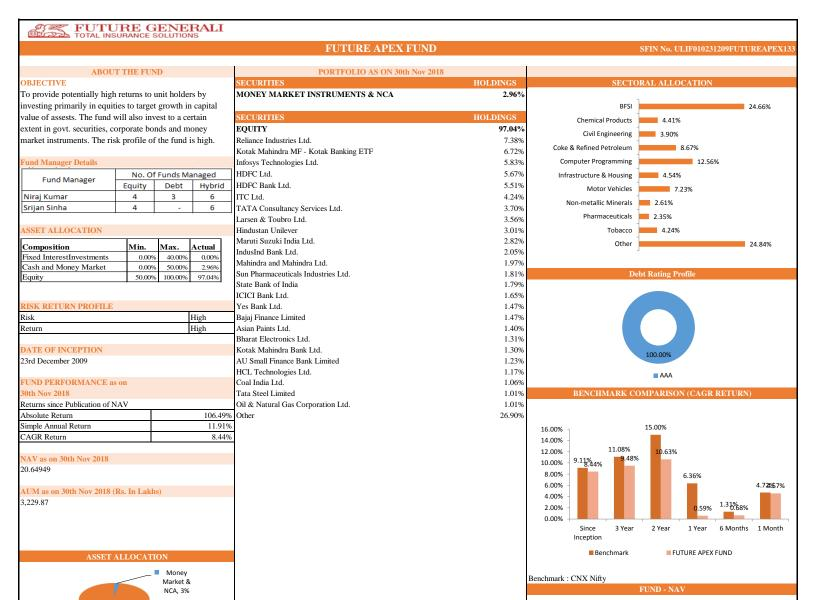
	Future Dynamic Growth				
INDIVIDUAL	Absolute Return	Simple Annual Return	CAGR		
Since Inception	96.05%	10.59%	7.70%		

	Future	NAV Guarantee Fu	nd
INDIVIDUAL	Absolute Return	Simple Annual Return	CAGR
Absolute Return	57.01%	6.70%	5.45%

HighestNAVGuaranteed 15.6875

	Future Apex					Futur	e Opportunity	F
INDIVIDUAL	Absolute Return	Simple Annual Return	CAGR	INDIVIDUAL		Absolute Return	Simple Annual Return	
Since Inception	106.49%	11.91%	8.44%	Since Inception	nce Inception	70.67%	8.60%	

		Future Group Ba	alance	Future Group Maximise				
Group	Absolute Return	Simple Annual Return	CAGR	Absolute Return	Simple Annual Return	CAGR		
Since Inception	104.98%	11.92%	8.49%	0.00%	0.00%	0.00%		



EQU, 97%

24.00 22.00 20.00

18.00 16.00 14.00 12.00

Nov.15

May 11

May 11

May 12

May 12

May 13

May 13

May 13

May 13

May 14

May 15

May 16

May 17

May 16

May 17

May 18



### AUM as on 30th Nov 2018 (Rs. In Lakhs) 8,007.71





6 36%

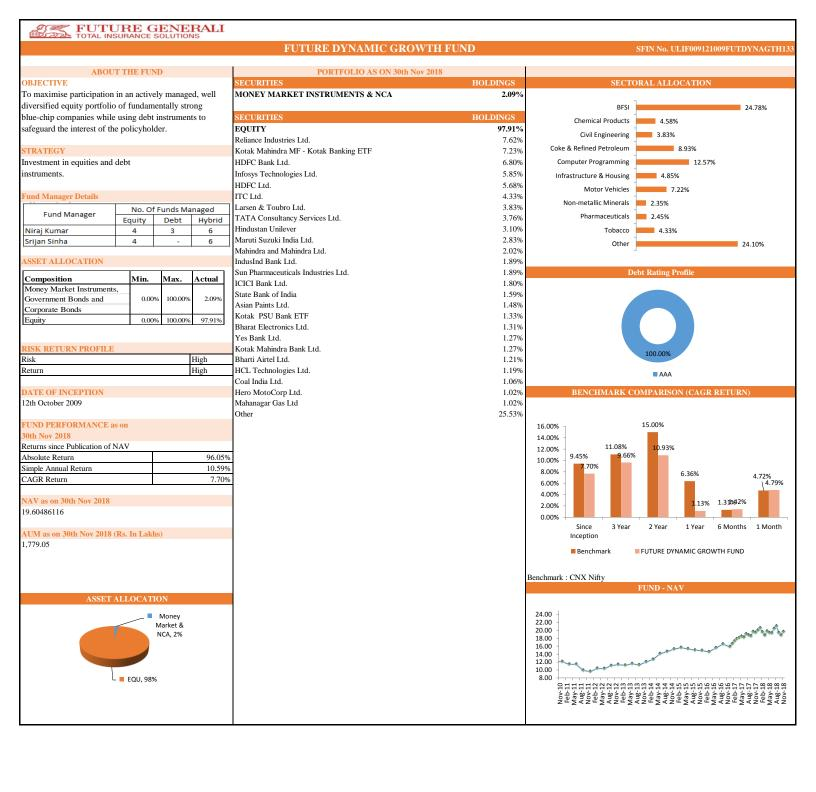
8.04%

8.00%

6.00% 4.00% 24 69%

23.99%

4.72/74%



0.90%

0.88%

20.36%

Benchmark: CNX Nifty + CRISIL Composite Bond

and the state of t

0.89% Index + CRISIL Liquid Fund Index

24.00

22.00

18.00 16.00 14.00 12.00

10.00

8.00

Coal India Ltd.

Future Retail Ltd.

Other

Money

Market &

NCA, 1%

AU Small Finance Bank Limited

23.60608

7,863.20

■ NCD, 10%

4.37

AUM as on 30th Nov 2018 (Rs. In Lakhs)

Modified Duration (In Years)

EQU, 82%

### 0th Nov 2018

148.72%
14.44%
9.25%

# NAV as on 30th Nov 2018

24.87166

# AUM as on 30th Nov 2018 (Rs. In Lakhs)

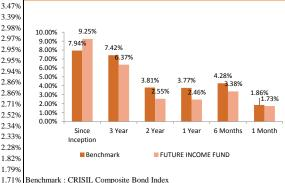
17,277.72

# Modified Duration (In Years)

4.16



8.45% Sundaram Finance Ltd 2028 19/01/2028 2.86% 10.63% IOT Utkal Energy Services Ltd. 20/09/2028 2.71% 10.90% AU SFB Lower Tier II Bonds May 2025 - UL 30/05/2025 2.52% 7.39% LIC Hsg 2022 30/08/2022 2.34% 8.75% Indiabulls Housing Finance Ltd 24/09/2021 2.33% 7.35% PFC 2022 21/11/2022 2.28% 9.98% IL&FS Financial Services Ltd. 05/12/2021 1.82% 8.72% ILFS 2025 - Ulip 21/01/2025 1.79% 9.30% Shriram Transport Finance Co Ltd 2023 Ulip 12/07/2023





■ Benchmark

24.00

22.00

20.00 18.00

16.00 14.00 12.00 10.00 8.00

Benchmark: CRISIL Liquid Fund Index + CRISIL TBILL INDEX

FUTURE SECURE FUND

Nebolio
Neboli

Modified Duration (In Years)

■ GSEC, 56% \_

SSET ALLOCATION

Money

Market &

NCA, 44%

2.16

Returns since Publication of NAV

Absolute Return	151.67%
Simple Annual Return	15.06%
CAGR Return	9.60%

### NAV as on 30th Nov 2018

25.16693

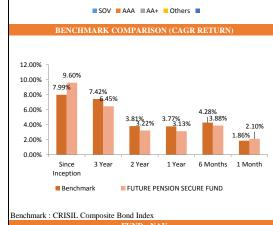
### AUM as on 30th Nov 2018 (Rs. In Lakhs)

114.43

# Modified Duration (In Years)

4.29





24.00

22.00 20.00 18.00 16.00

14.00 10.00 54.11%