

## PERFORMANCE AT A GLANCE

INDIVIDUAL	Future Secure			Future Income				Future Balan	Future Maximise			
	Absolute Return	Simple Annual Return	CAGR	Absolute Return	Simple Annual Return	CAGR	Absolute Return	Simple Annual Return	CAGR	Absolute Return	Simple Annual Return	CAGR
Since Inception	175.85%	13.83%	8.31%	195.08%	15.34%	8.88%	164.25%	12.92%	7.94%	218.68%	17.19%	9.54%

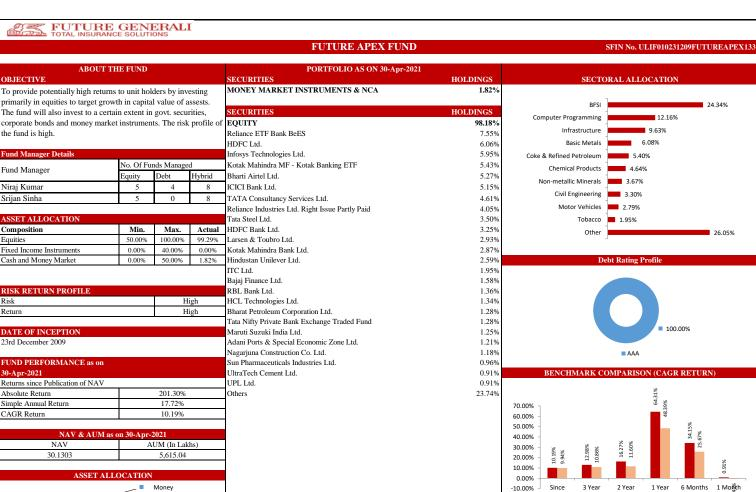
	Futu	re Pension Secu	ire	Fu	ture Pension Bala	ince		Future Pension G	Frowth	Futur	/e	
INDIVIDUAL	Absolute Return	Simple Annual Return	CAGR	Absolute Return	Simple Annual Return	CAGR	Absolute Return	Simple Annual Return	CAGR	Absolute Return	Simple Annual Return	CAGR
Since Inception	214.83%	17.21%	9.62%	256.04%	20.51%	10.71%	323.37%	25.90%	12.25%	394.08%	31.56%	13.65%

	Future	e Group Secu	re Fund		Futi	ure Dynamic Growth	
	Absolute Return	Simple Annual Return	CAGR	INDIVIDUAL	Absolute Return	Simple Annual Return	CAGR
e Inception	44.39%	18.78%	16.81%	Since Inception	171.48%	14.93%	9.08%

	_							
	Future NAV Guarantee Fund							
INDIVIDUAL	Absolute Return	Simple Annual Return	CAGR					
Absolute Return	70.67%	6.47%	5.02%					

INDIVIDUAL	Future Apex				Future Opportunity Fund				Group Income Fund		
	Absolute Return	Simple Annual Return	CAGR	INDIVIDUAL	Absolute Return	Simple Annual Return	CAGR		Absolute Return	Simple Annual Return	CAGR
Since Inception	201.30%	17.72%	10.19%	Since Inception	135.18%	12.71%	8.37%	Since Inception	8.69%	14.24%	13.28%

GROUP		Fut	ure Group Grow	th	F	uture Group Balar	тсе	Future Group Maximise			
		Absolute Return	Simple Annual Return	CAGR	Absolute Return	Simple Annual Return	CAGR	Absolute Return	Simple Annual Return	CAGR	
Since Inception		8.35%	21.61%	23.07%	173.30%	15.44%	9.37%	72.86%	30.29%	25.55%	



Inception

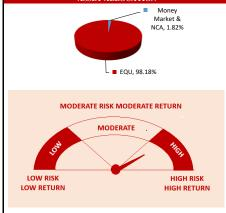
Benchmark :Nifty 50

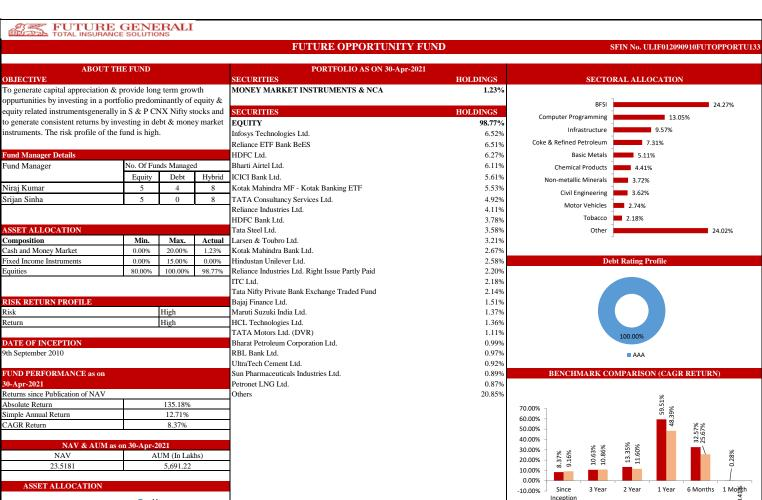
38.00 33.00

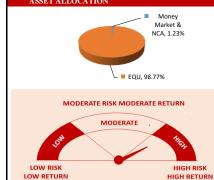
28.00 23.00 18.00 13.00 8.00 ■ FUTURE APEX FUND

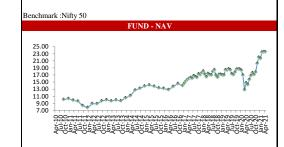
FUND - NAV

Benchmark



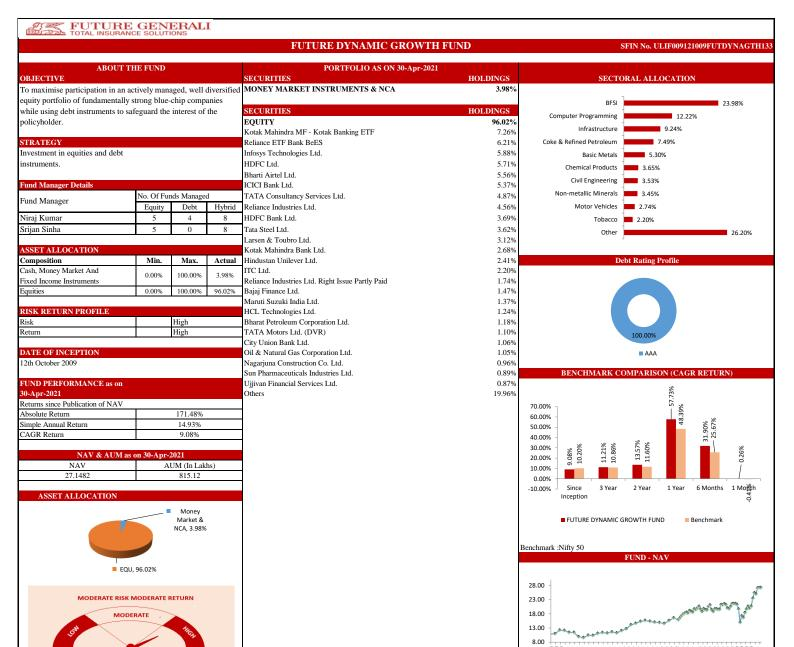


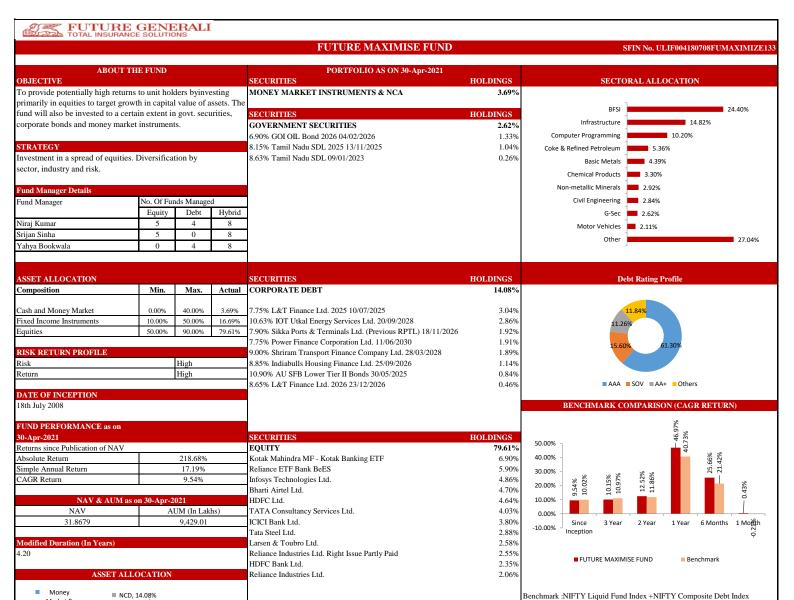




Benchmark

■ FUTURE OPPORTUNITY FUND





1.94%

1.93%

1 74%

1.17%

1.10%

1.10%

1.04%

0.93%

0.87%

0.80%

0.77%

0.77%

0.75%

17 43%

35.00

30.00

25.00

20.00

10.00

Hindustan Unilever Ltd.

Maruti Suzuki India Ltd.

HCL Technologies Ltd.

TATA Motors Ltd. (DVR)

UltraTech Cement Ltd.

Nagarjuna Construction Co. Ltd.

Sun Pharmaceuticals Industries Ltd.

Tata Nifty Private Bank Exchange Traded Fund

Adani Ports & Special Economic Zone Ltd.

Bajaj Finance Ltd.

Dabur India Ltd.

Others

ITC Ltd

Kotak Mahindra Bank Ltd.

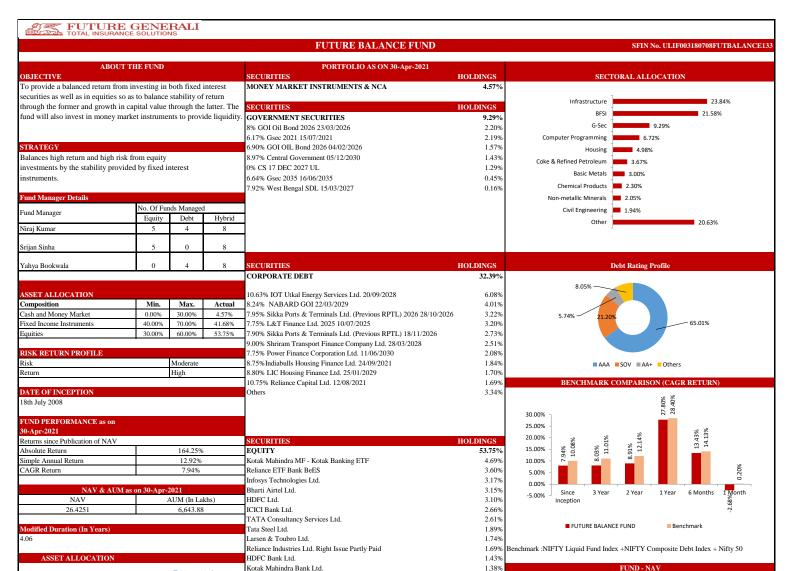
GSEC. 2.62%

Market &

NCA, 3.69%

79.61%

MODERATE RISK MODERATE RETURN



1.38%

1.33%

1.13%

0.96%

0.80%

0.73%

0.70%

0.64%

0.61%

0.57%

0.55%

0.52%

12.17%

30.00

25.00

20.00

15.00

10.00

Hindustan Unilever Ltd.

Reliance Industries Ltd.

HCL Technologies Ltd.

Maruti Suzuki India Ltd.

Nagarjuna Construction Co. Ltd.

Bharat Petroleum Corporation Ltd.

Oil & Natural Gas Corporation Ltd.

Sun Pharmaceuticals Industries Ltd.

Bajaj Finance Ltd.

RBL Bank Ltd.

Others

Titan Company Ltd. Gujarat State Petronet Ltd.

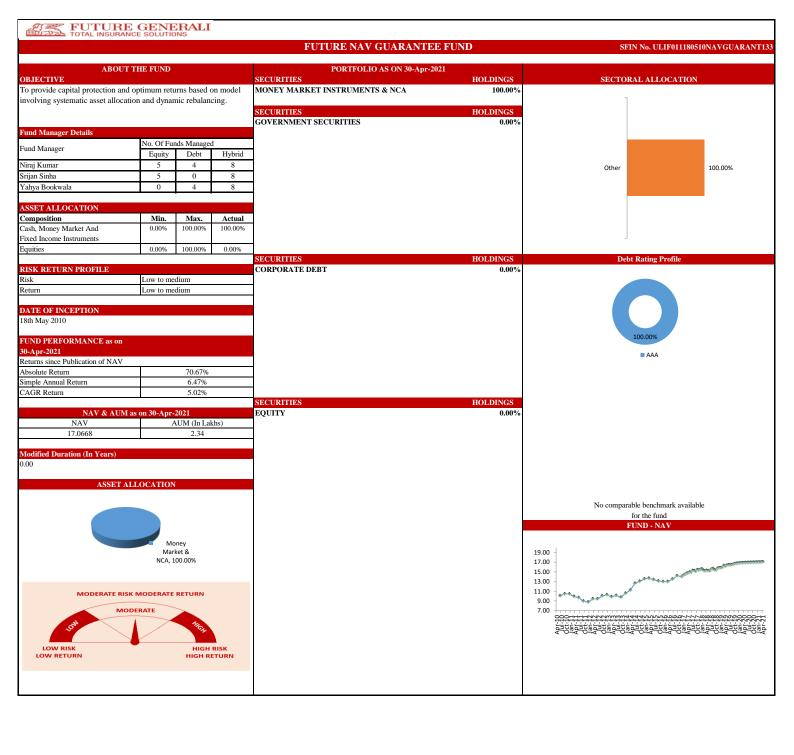
ITC Ltd.

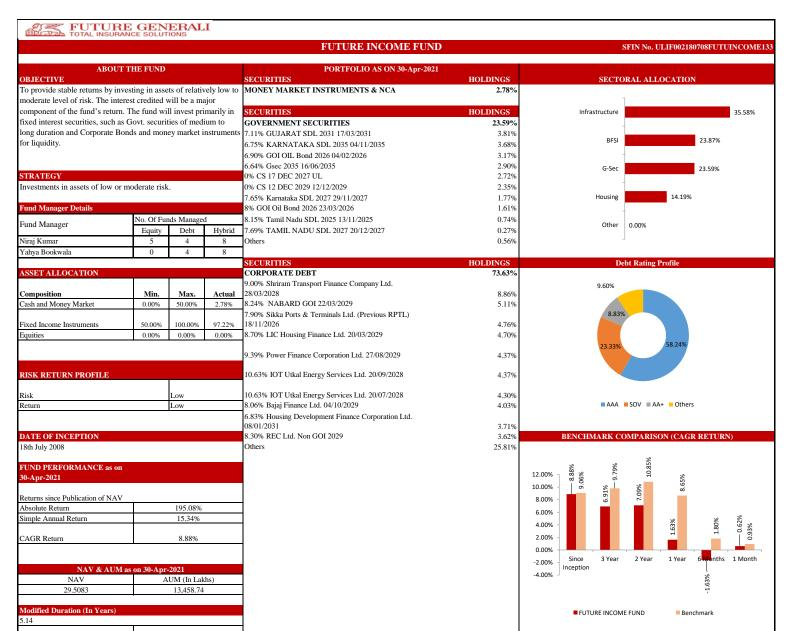
GSEC. 9.29%

NCD 32 39%

MODERATE RISK MODERATE RETURN

EQU, 53.75%





Money Market &

NCA, 2.78%

MODERATE RISK MODERATE RETURN

■ NCD, 73.63%

GSEC, 23.59%

Benchmark :NIFTY Composite Debt Index

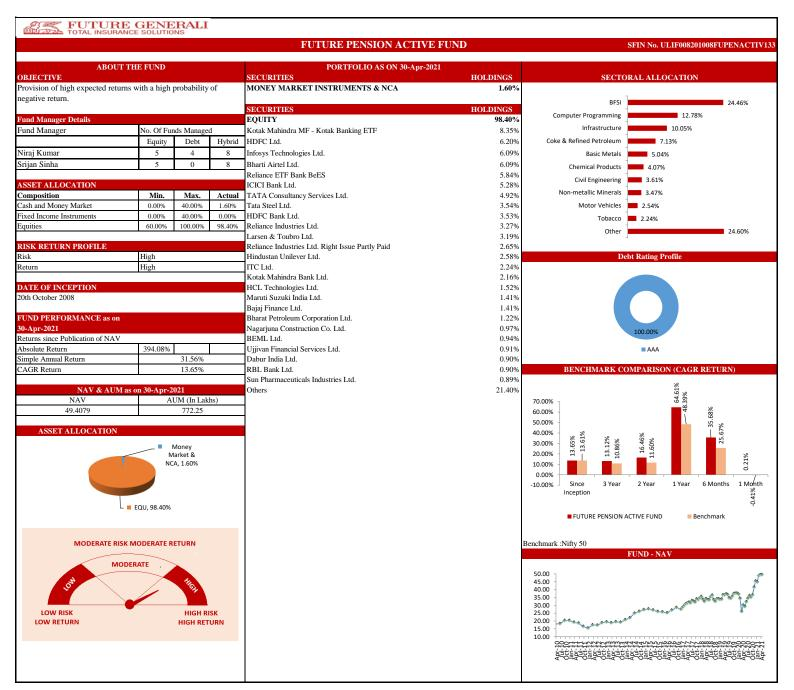
35.00

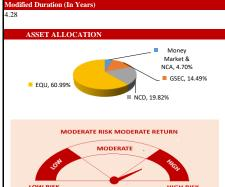
30.00

25.00

20.00 15.00 10.00

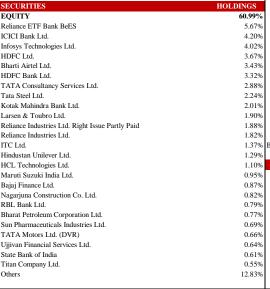
000-

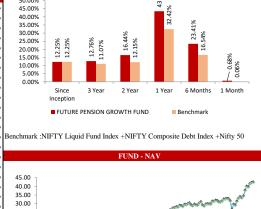




HIGH RETURN

LOW RETURN

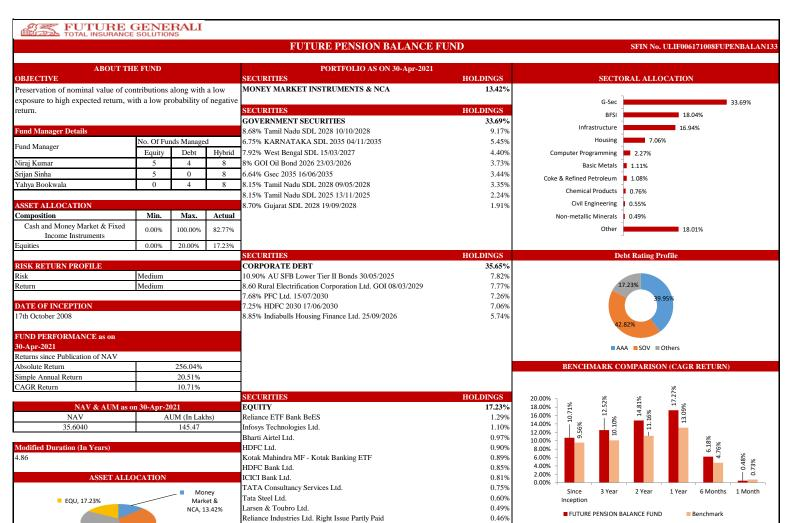




25.00

15.00

10.00



0.43%

0.40%

0.38%

0.34%

0.29%

0.26%

0.23%

0.23%

0.22%

0.21%

0.20%

0.19%

0.18%

0.18%

4.36%

+Nifty 50

35.00

30.00

25.00

20.00

15.00

10.00

Benchmark :NIFTY Liquid Fund Index +NIFTY Composite Debt Index

Reliance Industries Ltd.

Hindustan Unilever Ltd.

HCL Technologies Ltd.

Bajaj Finance Ltd.

RBL Bank Ltd.

Others

City Union Bank Ltd.

Maruti Suzuki India Ltd.

ITC Ltd.

Kotak Mahindra Bank Ltd.

Nagarjuna Construction Co. Ltd.

Bharat Petroleum Corporation Ltd.

Power Grid Corporation of India Ltd.

Oil & Natural Gas Corporation Ltd.

Adani Ports & Special Economic Zone Ltd.

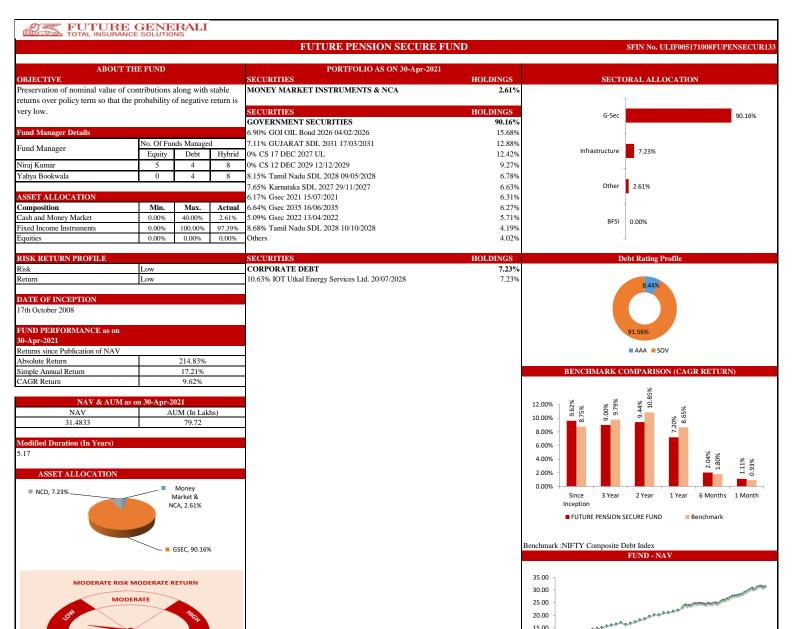
GSEC, 33.69%

HIGH RISK HIGH RETURN

MODERATE RISK MODERATE RETURN

MODERATE

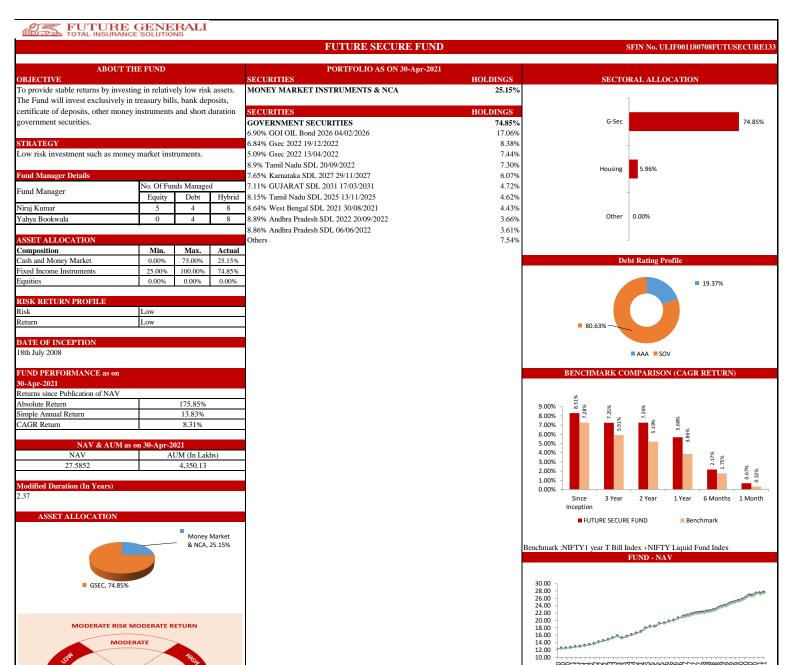
■ NCD, 35.65%



10.00

HIGH RISK

HIGH RETURN



\$=\$\frac{1}{2}\$\fra

19.00 17.00

15.00 13.00 11.00 9.00

118 | 118 | 118 | 118 | 118 | 118 | 118 | 118 | 118 | 118 | 118 | 118 | 118 | 118 | 118 | 118 | 118 | 118 | 118 | 118 | 118 | 118 | 118 | 118 | 118 | 118 | 118 | 118 | 118 | 118 | 118 | 118 | 118 | 118 | 118 | 118 | 118 | 118 | 118 | 118 | 118 | 118 | 118 | 118 | 118 | 118 | 118 | 118 | 118 | 118 | 118 | 118 | 118 | 118 | 118 | 118 | 118 | 118 | 118 | 118 | 118 | 118 | 118 | 118 | 118 | 118 | 118 | 118 | 118 | 118 | 118 | 118 | 118 | 118 | 118 | 118 | 118 | 118 | 118 | 118 | 118 | 118 | 118 | 118 | 118 | 118 | 118 | 118 | 118 | 118 | 118 | 118 | 118 | 118 | 118 | 118 | 118 | 118 | 118 | 118 | 118 | 118 | 118 | 118 | 118 | 118 | 118 | 118 | 118 | 118 | 118 | 118 | 118 | 118 | 118 | 118 | 118 | 118 | 118 | 118 | 118 | 118 | 118 | 118 | 118 | 118 | 118 | 118 | 118 | 118 | 118 | 118 | 118 | 118 | 118 | 118 | 118 | 118 | 118 | 118 | 118 | 118 | 118 | 118 | 118 | 118 | 118 | 118 | 118 | 118 | 118 | 118 | 118 | 118 | 118 | 118 | 118 | 118 | 118 | 118 | 118 | 118 | 118 | 118 | 118 | 118 | 118 | 118 | 118 | 118 | 118 | 118 | 118 | 118 | 118 | 118 | 118 | 118 | 118 | 118 | 118 | 118 | 118 | 118 | 118 | 118 | 118 | 118 | 118 | 118 | 118 | 118 | 118 | 118 | 118 | 118 | 118 | 118 | 118 | 118 | 118 | 118 | 118 | 118 | 118 | 118 | 118 | 118 | 118 | 118 | 118 | 118 | 118 | 118 | 118 | 118 | 118 | 118 | 118 | 118 | 118 | 118 | 118 | 118 | 118 | 118 | 118 | 118 | 118 | 118 | 118 | 118 | 118 | 118 | 118 | 118 | 118 | 118 | 118 | 118 | 118 | 118 | 118 | 118 | 118 | 118 | 118 | 118 | 118 | 118 | 118 | 118 | 118 | 118 | 118 | 118 | 118 | 118 | 118 | 118 | 118 | 118 | 118 | 118 | 118 | 118 | 118 | 118 | 118 | 118 | 118 | 118 | 118 | 118 | 118 | 118 | 118 | 118 | 118 | 118 | 118 | 118 | 118 | 118 | 118 | 118 | 118 | 118 | 118 | 118 | 118 | 118 | 118 | 118 | 118 | 118 | 118 | 118 | 118 | 118 | 118 | 118 | 118 | 118 | 118 | 118 | 118 | 118 | 118 | 118 | 118 | 118 | 118 | 118 | 118 | 118 | 118 | 118 | 118 | 118 | 118 | 118 | 118 | 118 | 118 | 118 | 118 | 118 | 118 | 118 | 118 | 118 | 118 | 118 | 118 | 118 | 118 | 118 | 118 | 118 | 118 |

L ■ EQU, 98.59%

HIGH RISK

HIGH RETURN

MODERATE RISK MODERATE RETURN

MODERATE

LOW RETURN