

Since Inception

## PERFORMANCE AT A GLANCE

INDIVIDUAL	Future Apex			Future Opportunity Fund			Future Dynamic Growth			Future Maximise		
	Absolute Return	Simple Annual Return	CAGR	Absolute Return	Simple Annual Return	CAGR	Absolute Return	Simple Annual Return	CAGR	Absolute Return	Simple Annual Return	CAGR
Since Inception	334.01%	24.38%	11.31%	237.76%	18.33%	9.84%	289.19%	20.92%	10.33%	338.63%	22.49%	10.32%
	Future Balance			Future Income			Future Pension Active			Future Pension Growth		
INDIVIDUAL	Absolute Return	Simple Annual Return	CAGR	Absolute Return	Simple Annual Return	CAGR	Absolute Return	Simple Annual Return	CAGR	Absolute Return	Simple Annual Return	CAGR
Since Inception	231.02%	15.35%	8.28%	221.36%	14.70%	8.06%	635.42%	42.87%	14.41%	470.11%	31.72%	12.46%
	Future Pension Bal	ance		Future	Pension Se	ecure	Fut	ture Secure	÷	Future	Midcap F	und
INDIVIDUAL	Absolute Return	Simple Annual Return	CAGR	Absolute Return	Simple Annual Return	CAGR	Absolute Return	Simple Annual Return	CAGR	Absolute Return	Simple Annual Return	CAGR

GROUP	Future Group Balance			Group Income Fund			Future Group Secure Fund			Future Group Growth		
	Absolute Return	Simple Annual Return	CAGR	Absolute Return	Simple Annual Return	CAGR	Absolute Return	Simple Annual Return	CAGR	Absolute Return	Simple Annual Return	CAGR
Since Inception	238.90%	17.62%	9.42%	45.10%	10.20%	8.78%	70.91%	15.08%	12.08%	43.35%	15.92%	14.14%

Return

16.57% 8.73%

202.31%

Return

13.44% 7.63%

Return

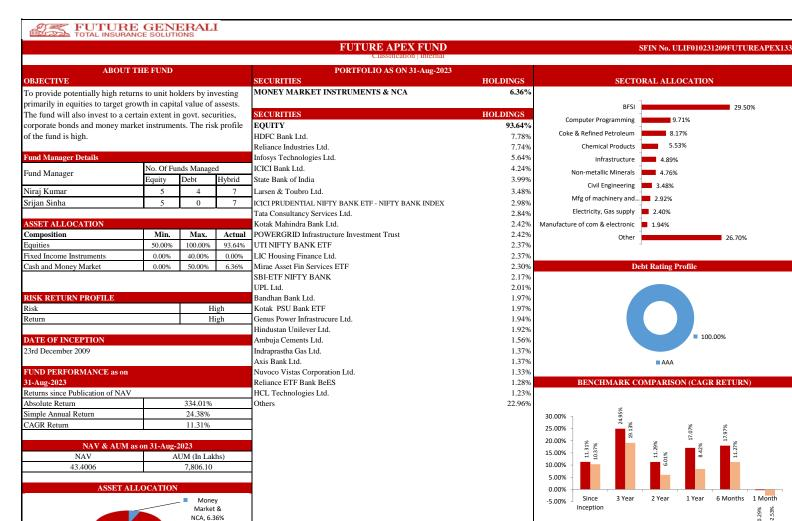
179.19% 37.70% 24.11%

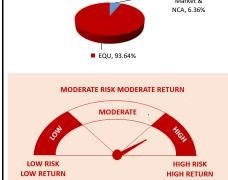
245.56%

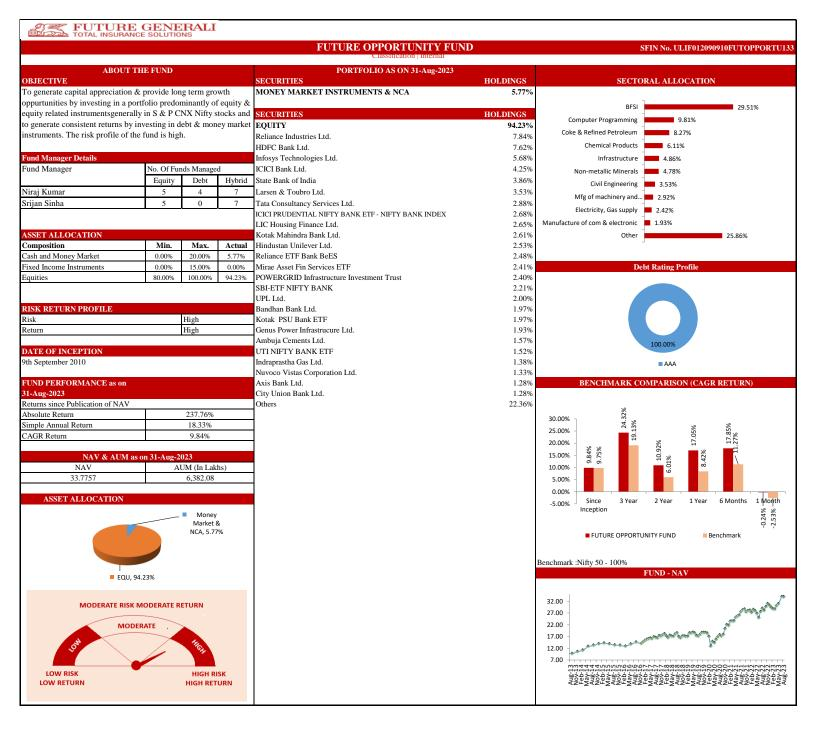
Return

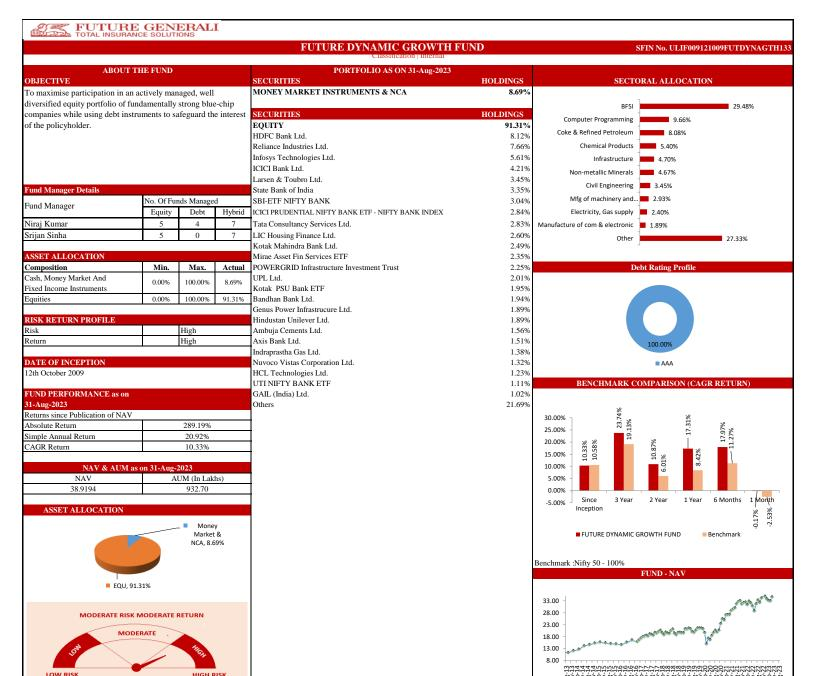
21.24% 10.08%

314.88%

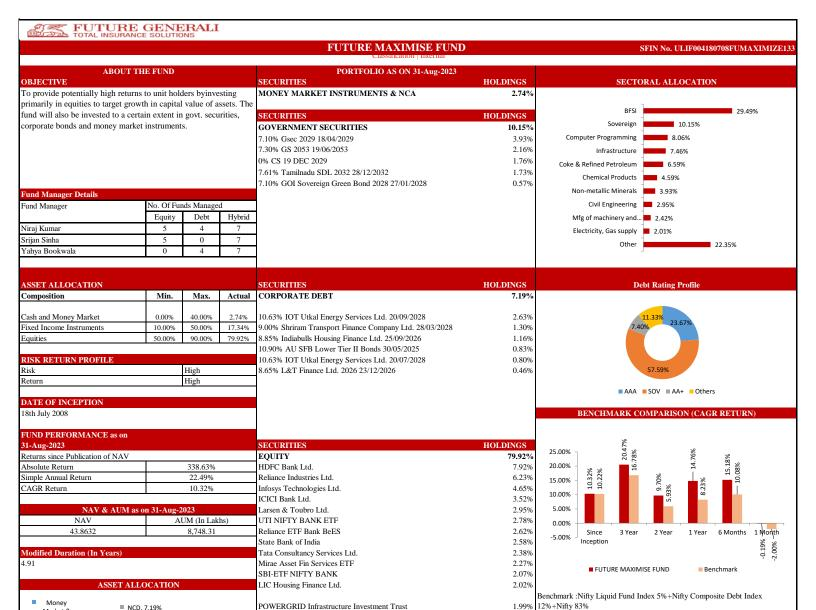








AZTONIA PO POPOS PO POPOS POPO



UPL Ltd.

Kotak Mahindra Bank Ltd.

Bandhan Bank Ltd.

Axis Bank Ltd

Others

Hindustan Unilever Ltd.

Kotak PSU Bank ETF

Ambuja Cements Ltd.

City Union Bank Ltd.

Indraprastha Gas Ltd.

Nuvoco Vistas Corporation Ltd.

Genus Power Infrastrucure Ltd.

ICICI PRUDENTIAL NIFTY BANK ETF - NIFTY BANK INDEX

GSEC. 10.15%

HIGH RISK

1.67%

1.66%

1.64%

1.63%

1.60%

1.57%

1 52%

1.29%

1.23%

1.22%

1.15%

1.10%

18.64%

40.00

35.00

30.00

25.00

20.00

AZIJS OZ POJEŻE Z POJEŻE Z POJEŻE Z POJEŻE Z POJEŻE Z POŻEŻE Z POŻ

Market &

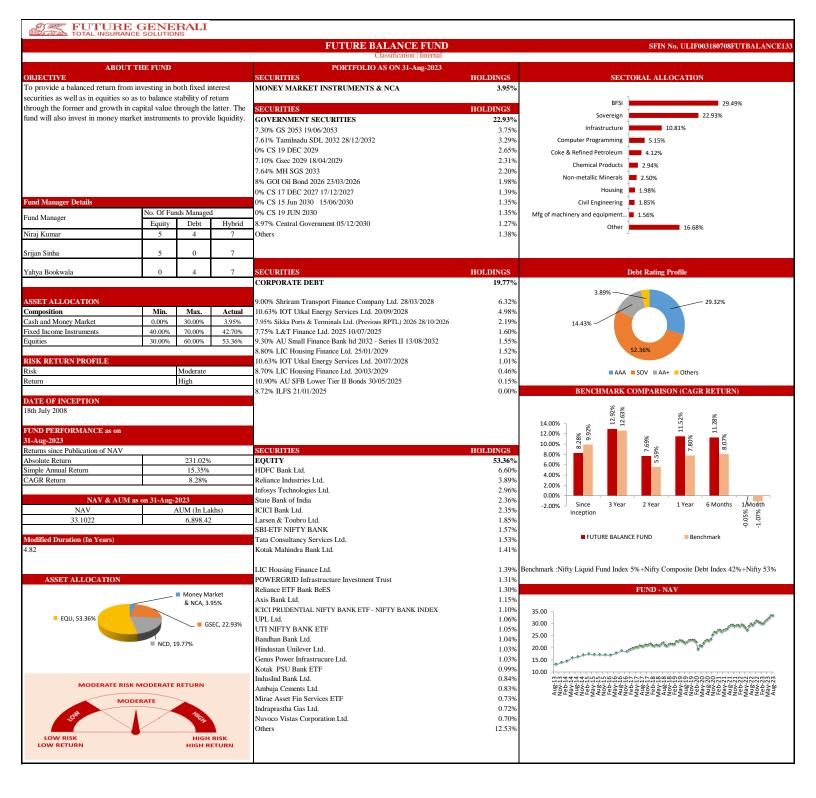
NCA, 2.74%

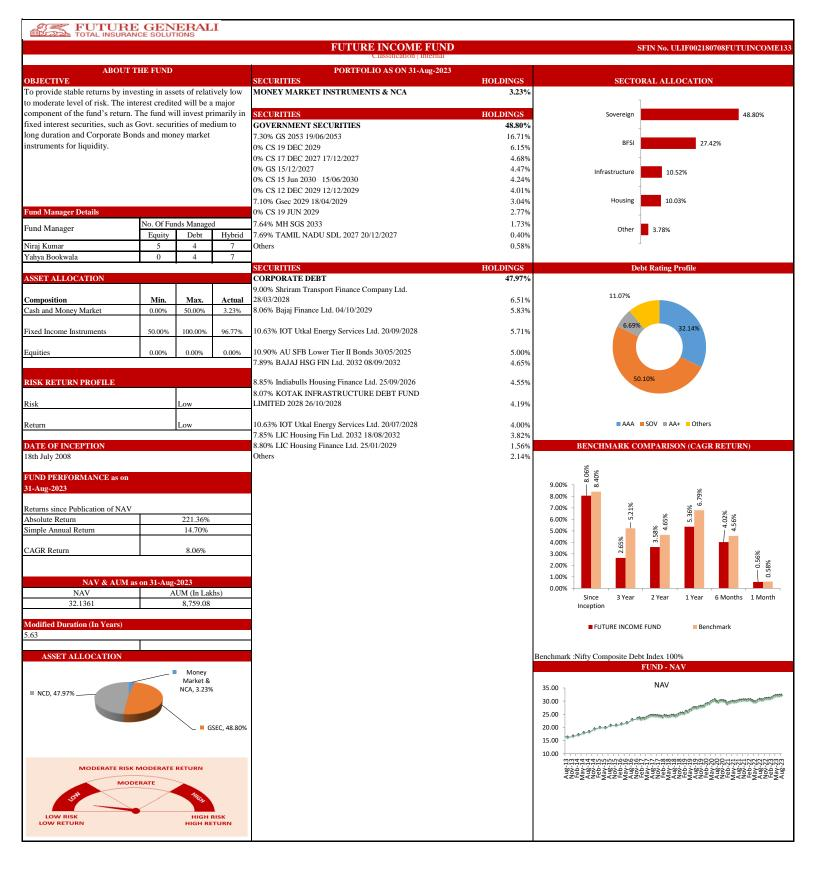
LOW RISK

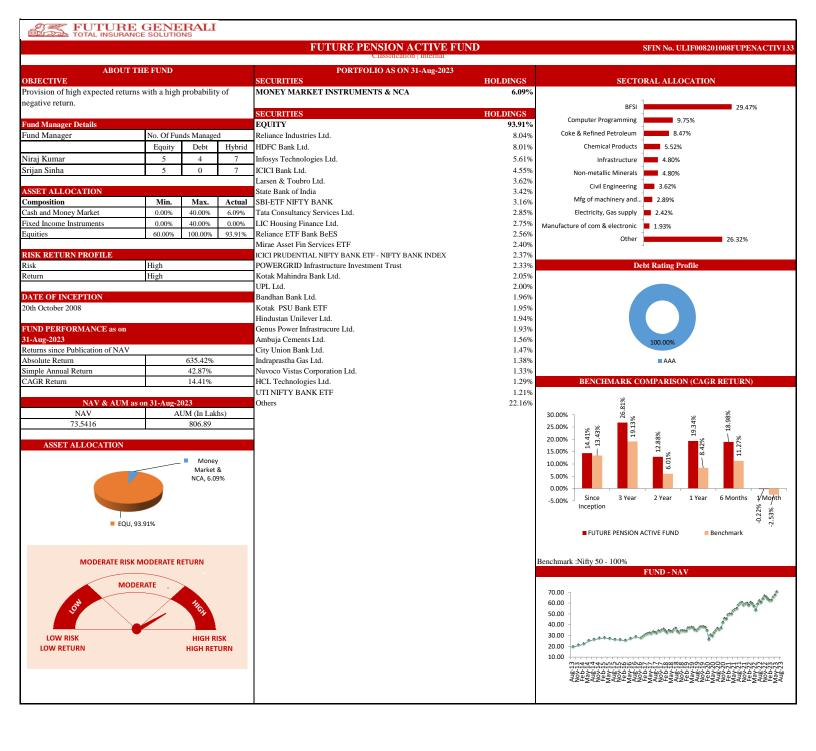
79.92%

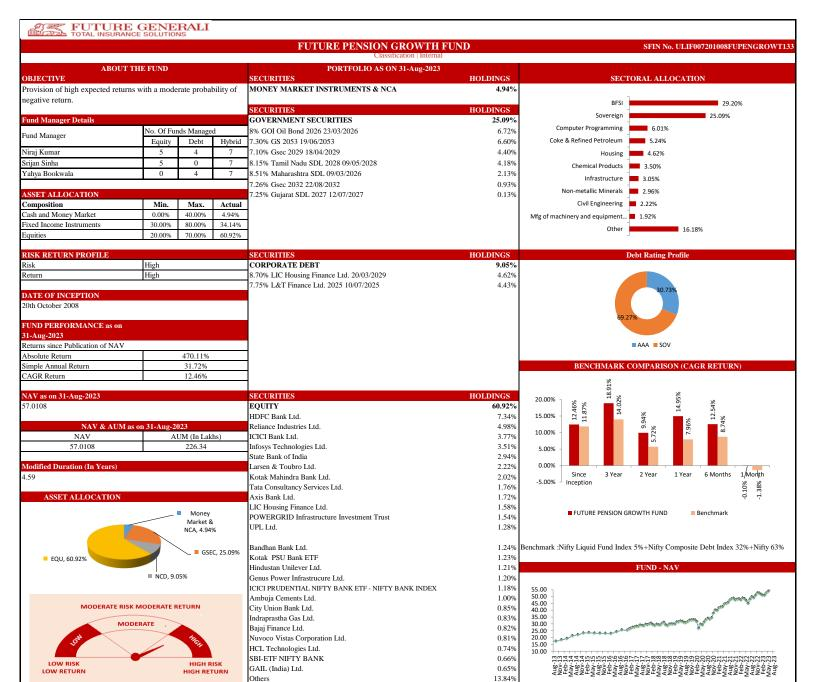
MODERATE RISK MODERATE RETURN

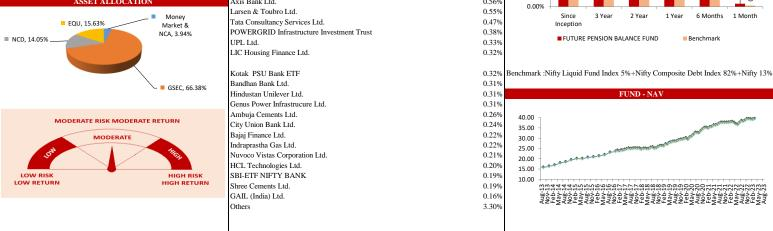
MODERATE

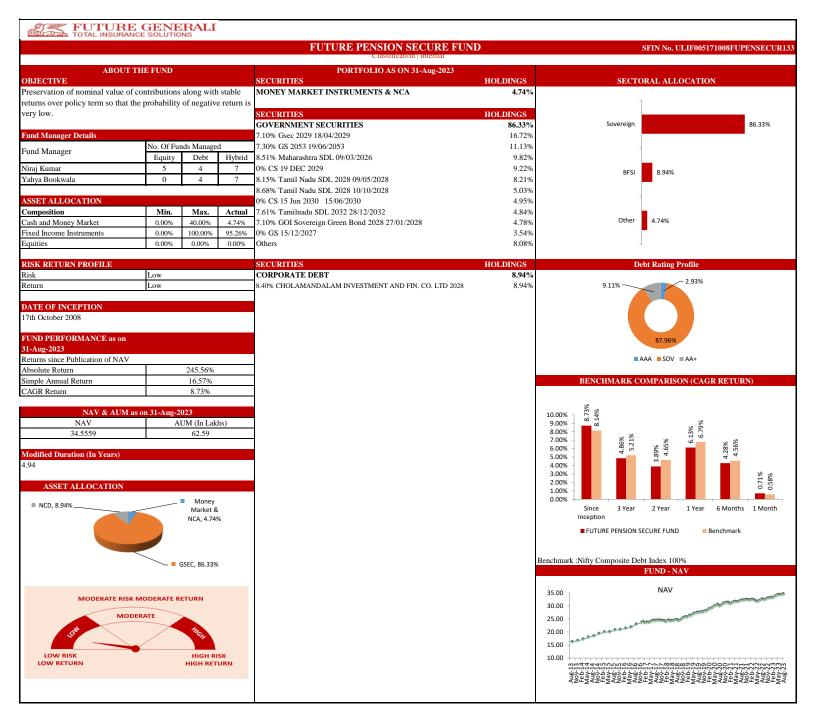


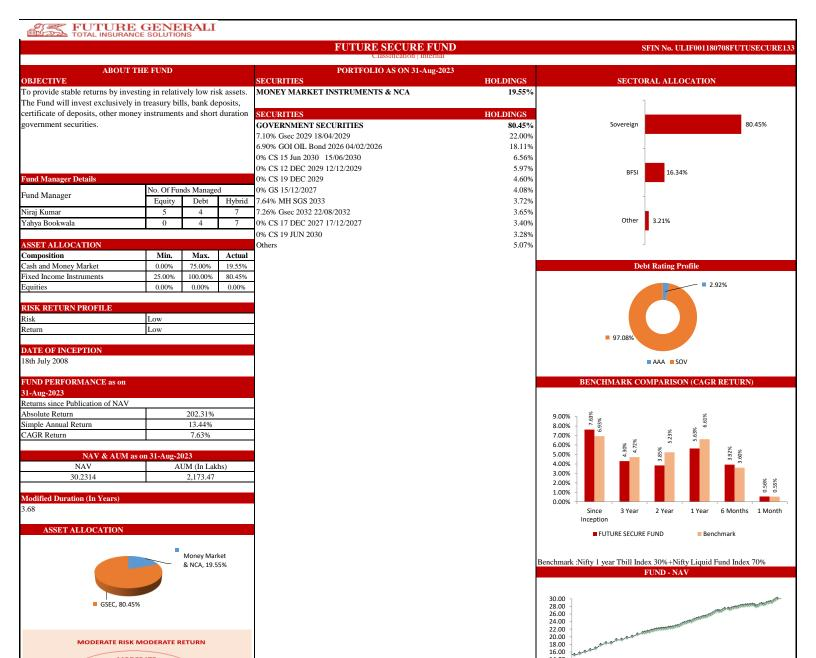












14.00 12.00

> AZ PONTÁ PON

MODERATE RISK MODERATE RETURN MODERATE

HIGH RISK HIGH RETURN

